

Single Room UFH Control Pack

OVERVIEW

A modular control pack for underfloor heating systems. Designed to be lightweight and compact in order to connect directly onto pipework without the need for extra brackets or support. The control pack consists of a mixing valve, an 'A' rated 7 metre circulating pump, isolating valves, flow and return connections and fixing kit. Ideal for small areas like kitchens, bathrooms and conservatories.

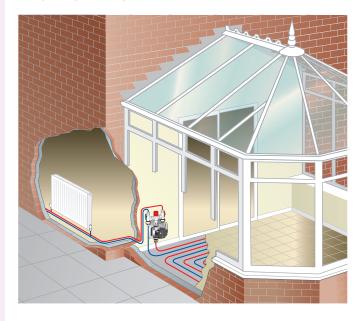
FEATURES AND BENEFITS

- \bullet Easy set up within the adjustable range of 25°C to 60°C
- Controls flow temperature to +/- 2°C even with changing boiler flow and return temperatures
- $\bullet \ \, \text{An integrated unit to automatically control underfloor heating temperatures in small areas} \\$
- Includes isolating valves as standard

Product	Inlet/Outlet	Code
Single Room UFH Control Pack with 'A' rated pump	15mm x ½" FBSP	UFHC980357

Call us on: +44 (0)1386 712400 Fax: +44 (0)1386 712401

TYPICAL INSTALLATION



SPECIFICATIONS

Hot temperature supply range: 60°C - 85°C
Adjustable temperature range: 25°C - 60°C
Maximum supply pressure: 10 bar
Factory set temperature range: 45°C +/- 2°C
Temperature stability: +/- 2°C
Connections: Mixing valve inlets 15mm
Manifold connections ½" FBSP

SPARES AND ACCESSORIES

Product	Inlet/Outlet	Code
Heatguard 110 UFH with pump flange	1" MBSP	HEAT110710
UFH Blending Valve Service Kit	N/A	SKIT980021
UPM3 Flex 'A' rated pump	1½" MBSP	PUMP950270
Service Valve UFHC - Blue	15mm x 1" Union	SERV271030
Service Valve UFHC - Red	15mm x 1" Union	SERV271031
Pre-wired Connection Box with thermostat	N/A	ZCON980357
Pump Connecting Wire	N/A	WIRE950200

MATERIALS

Mixing Valve

O-Rings: Viton
Body: Gunmetal
Spring: Stainless steel
Piston: Acudel
Machined brass parts: DZR brass

Isolating Valves

Seals:

Ball: Chrome plated brass

Seats: PTFE

Handles: Epoxy coated steel

Other

Backplate: Passivated mild steel

Clips: Rubberised clip-on

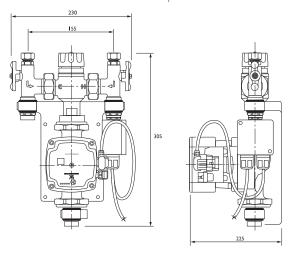
Outlet connector: Standard brass

DIMENSIONS

EPDM

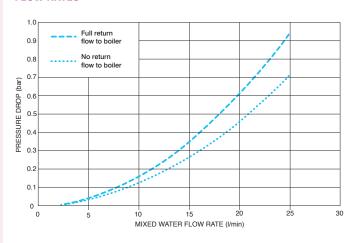
Standard brass

All dimensions in mm unless specified otherwise



FLOW RATES

Pump nuts:



CONNECTION LAYOUT

